

R049S



FRONT VIEW

BASE CABINET DIMENSIONS

48" W x 21.5" D x 34.5" H

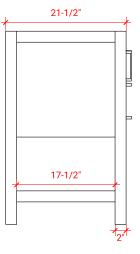
FEATURES

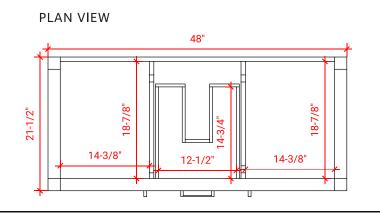
- Solid wood frame & plywood panels
- Dovetail drawers and joints
- Soft closing doors & drawers

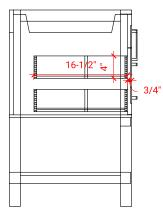
HARDWARE FINISHES











SIDE VIEW





OVERALL DIMENSIONS

49" W x 22" D x 1.5" H

COUNTERTOP OPTIONS

COUNTERTOP PLAN VIEW





Carrara Marble CW-049S-OVL-CT

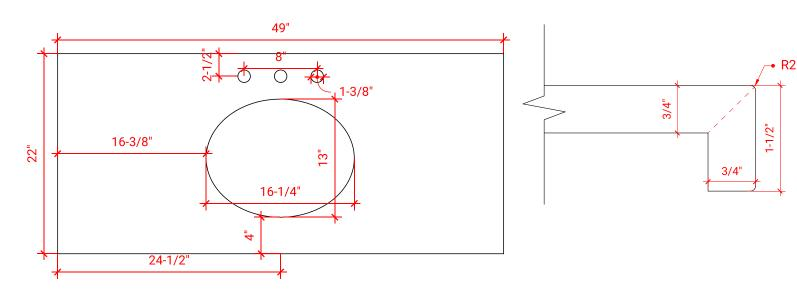
White Quartz WQ-049S-OVL-CT

FEATURES

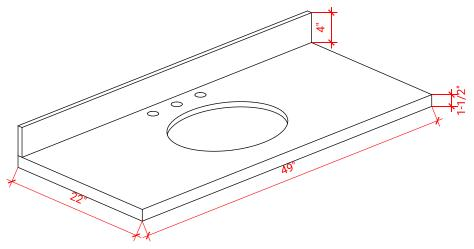
- Solid countertop with mitered edges & seams
- Undermount white oval sink
- Pre-drilled for 8" widespread faucet

INCLUDED

- Countertop
- Matching Backsplash
- Sink



THREE DIMENSIONAL COUNTERTOP VIEW





EDGE SIDE VIEW