

# R049S



FRONT VIEW

## BASE CABINET DIMENSIONS

48" W x 21.5" D x 34.5" H

#### FEATURES

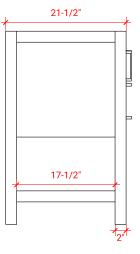
- Solid wood frame & plywood panels
- Dovetail drawers and joints
- Soft closing doors & drawers

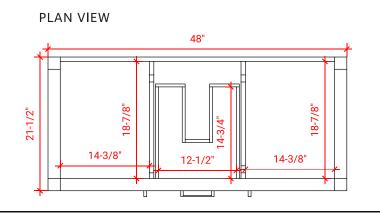
# HARDWARE FINISHES

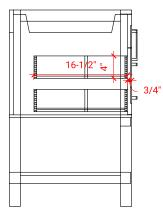




# 







# SIDE VIEW





## OVERALL DIMENSIONS

49" W x 22" D x 1.5" H

# COUNTERTOP OPTIONS





Carrara Marble CW-049S-REC-CT

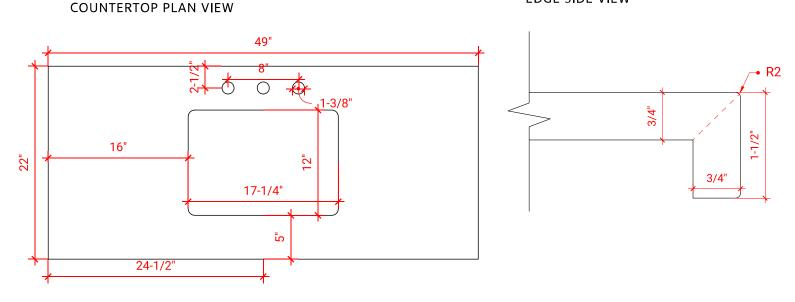
White Quartz WQ-049S-REC-CT

#### FEATURES

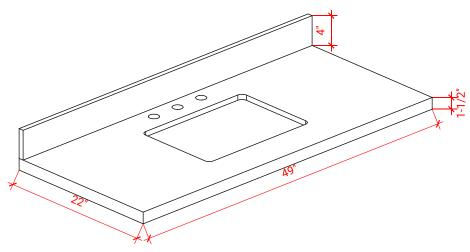
- Solid countertop with mitered edges & seams
- Undermount white rectangular sink
- Pre-drilled for 8" widespread faucet

#### INCLUDED

- Countertop
- Matching Backsplash
- Sink



#### THREE DIMENSIONAL COUNTERTOP VIEW





#### EDGE SIDE VIEW