

BASE CABINET DIMENSIONS

48" W x 21.5" D x 34.5" H



FEATURES

- Solid wood frame & plywood panels
- · Dovetail drawers and joints
- · Soft closing doors & drawers

HARDWARE FINISHES*

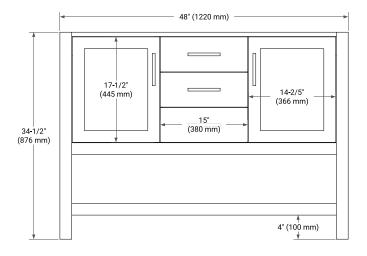


*Hardware comes preinstalled with the illustrated option. Other finishes are available on our online store if you prefer a different one.

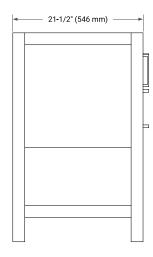
AVAILABLE COLORS



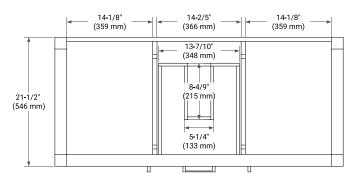
FRONT VIEW

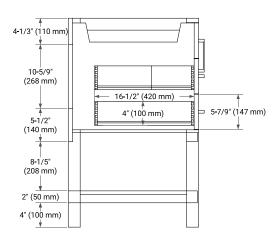


SIDE VIEW



PLAN VIEW







OVERALL DIMENSIONS

49" W x 22" D x 0.75" H

COUNTERTOP OPTIONS



Carrara Marble

FEATURES

- Solid countertop with mitered edges & seams
- Undermount white rectangular sink
- Pre-drilled for 8" widespread faucet

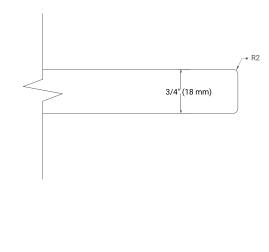
INCLUDED

- Countertop
- Matching Backsplash
- Rectangle Sink

COUNTERTOP PLAN VIEW

49" (1245 mm) 2-1/2" (63.5 mm) 8" (204 mm) 1-3/8" (35 mm) 12" (305 mm) 17-1/8" (435 mm) 5" (127 mm)

EDGE SIDE VIEW



THREE DIMENSIONAL COUNTERTOP VIEW

