

# **BASE CABINET DIMENSIONS**

60" W x 21.5" D x 34.5" H



# **FEATURES**

- Solid wood frame & plywood panels
- Dovetail drawers and joints
- Soft closing doors & drawers

# **HARDWARE FINISHES\***

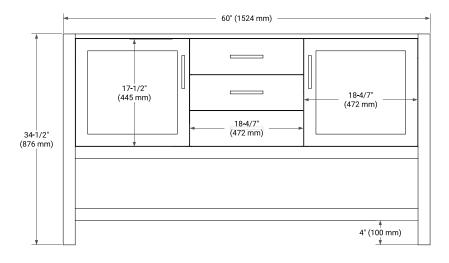


\*Hardware comes preinstalled with the illustrated option. Other finishes are available on our online store if you prefer a different one.

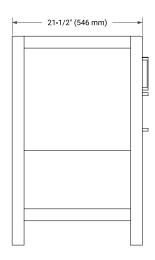
# **AVAILABLE COLORS**



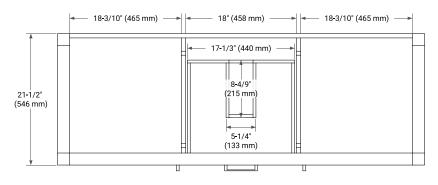
## **FRONT VIEW**



## SIDE VIEW



### **PLAN VIEW**



# 4-1/3" (110 mm) 10-5/9" (268 mm) 4" (100 mm) 4" (100 mm) 4" (100 mm) 4" (100 mm)



# **OVERALL DIMENSIONS**

61" W x 22" D x 0.75" H

## **COUNTERTOP OPTIONS**



Carrara Marble

# **FEATURES**

- Solid countertop with mitered edges & seams
- · Undermount white rectangular sink
- Pre-drilled for 8" widespread faucet

## **INCLUDED**

- Countertop
- Matching Backsplash
- Rectangle Sink

## COUNTERTOP PLAN VIEW

## **EDGE SIDE VIEW**

