## **HUTTON 61" SINGLE SINK CABINET**



#### W061S



#### **BASE CABINET DIMENSIONS**

60" W x 21.75" D x 18" H

#### **FEATURES**

- Solid wood frame & plywood panels
- Dovetail drawers and joints
- Soft closing doors & drawers

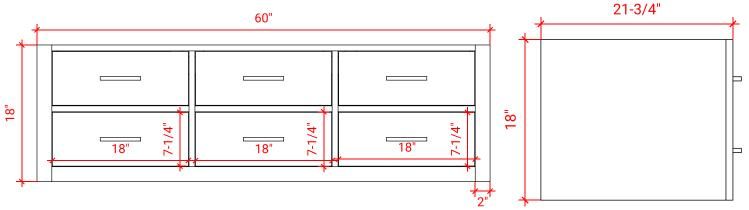
## HARDWARE FINISHES



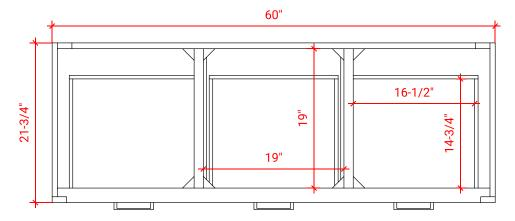
#### **AVAILABLE COLORS**

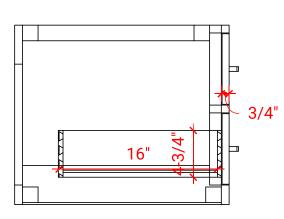


# FRONT VIEW SIDE VIEW



#### **PLAN VIEW**







## **61" RECTANGLE SINK THIN COUNTERTOP**



#### **OVERALL DIMENSIONS**

61" W x 22" D x 0.75" H

## **COUNTERTOP OPTIONS**



Carrara Marble CW2-061S-REC-CT

22"

#### **FEATURES**

- Solid countertop with mitered edges & seams
- Undermount white rectangular sink
- Pre-drilled for 8" widespread faucet

#### **INCLUDED**

- Countertop
- Matching Backsplash
- Sink

#### COUNTERTOP PLAN VIEW

22"

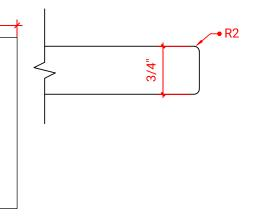
30-1/2"

# 61"

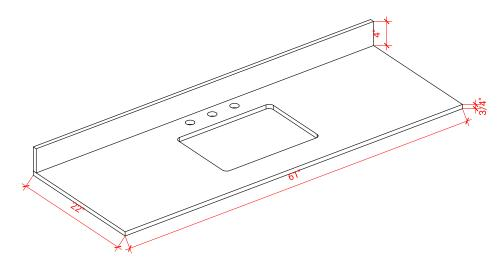
17-1/4"

ณี

# EDGE SIDE VIEW



#### THREE DIMENSIONAL COUNTERTOP VIEW



1-3/8"