

# W030S



## **BASE CABINET DIMENSIONS**

30" W x 21.75" D x 18" H

## FEATURES

- Solid wood frame & plywood panels
- Dovetail drawers and joints
- Soft closing doors & drawers

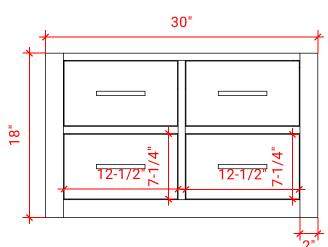
# HARDWARE FINISHES



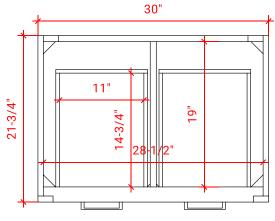


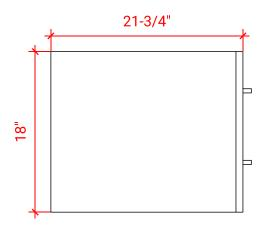


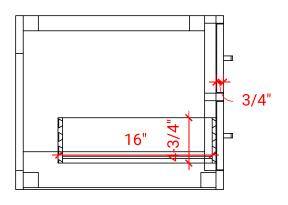
## SIDE VIEW













FRONT VIEW





## OVERALL DIMENSIONS

30.5" W x 22" D x 1.5" H

# COUNTERTOP OPTIONS





Carrara Marble CW-031S-REC-CT

White Quartz WQ-031S-REC-CT

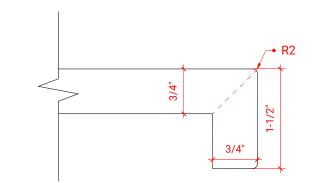
#### COUNTERTOP PLAN VIEW

## FEATURES

- Solid countertop with mitered edges & seams
- Undermount white oval sink
- Pre-drilled for 8" widespread faucet

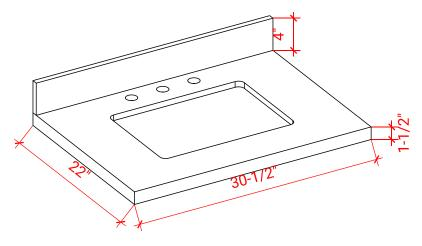
## INCLUDED

- Countertop
- Matching Backsplash
- Sink



# 

#### THREE DIMENSIONAL COUNTERTOP VIEW





#### EDGE SIDE VIEW