

# F043S-R



### **BASE CABINET DIMENSIONS**

42" W x 21.5" D x 34.5" H

#### **FEATURES**

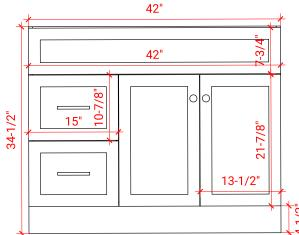
- Solid wood frame & plywood panels
- Dovetail drawers and joints
- Soft closing doors & drawers

## HARDWARE FINISHES

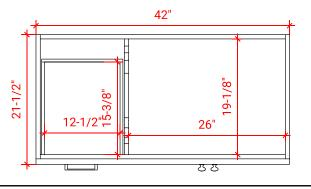




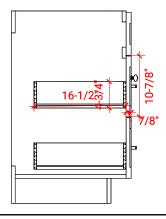
SIDE VIEW







21-1/2" 34-1/2" 17-7/8



#### FRONT VIEW

