

Q042S-L



BASE CABINET DIMENSIONS

42" W x 21.6" D x 34.5" H

FEATURES

- Solid wood frame & plywood panels
- Dovetail drawers and joints
- Soft closing doors & drawers

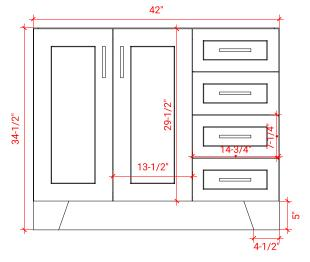
HARDWARE FINISHES



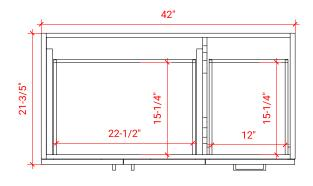
AVAILABLE COLORS



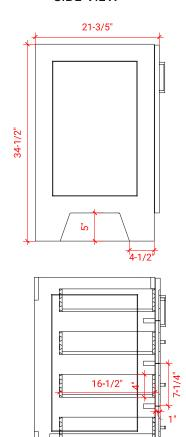
FRONT VIEW



PLAN VIEW



SIDE VIEW





OVERALL DIMENSIONS

42.25" W x 22" D x 1.5" H

COUNTERTOP OPTIONS



Carrara White Quartz CO-042S-L-OVL-CT

FEATURES

- Solid countertop with mitered edges & seams
- Undermount white oval sink
- Pre-drilled for 8" widespread faucet

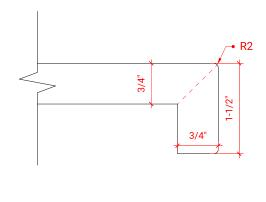
INCLUDED

- Countertop
- Matching Backsplash
- Oval Sink

COUNTERTOP PLAN VIEW

42-1/4" | Table | 1-3/8" | 1-3/8" | 1-3/8" | 1-3/4" | 1-3/4" | 1-3/4" | 1-3/4" | 1-3/4" | 1-3/4" | 1-3/4" | 1-3/4" | 1-3/4" | 1-3/4" | 1-3/4" | 1-3/4" | 1-3/4" | 1-3/4" | 1-3/4" | 1-3/4" | 1-3/4" | 1-3/4" | 1-3/4" | 1-3/4" | 1-3/4" | 1-3/4" | 1-3/4" | 1-3/4" | 1-3/4" | 1-3/4" | 1-3/4" | 1-3/4" | 1-3/4" | 1-3/4" | 1-3/4" | 1-3/4" | 1-3/4" | 1-3/4" | 1-3/4" | 1-3/4" | 1-3/4" | 1-3/4" | 1-3/4" | 1-3/4" | 1-3/4" | 1-3/4" | 1-3/4" | 1-3/4" | 1-3/4" | 1-3/4" | 1-3/4" | 1-3/4" | 1-3/4" | 1-3/4" | 1-3/4" | 1-3/4" | 1-3/4" | 1-3/4" | 1-3/4" | 1-3/4" | 1-3/4" | 1-3/4" | 1-3/4" | 1-3/4" | 1-3/4" | 1-3/4" | 1-3/4" | 1-3/4" | 1-3/4" | 1-3/4" | 1-3/4" | 1-3/4" | 1-3/4" | 1-3/4" | 1-3/4" | 1-3/4" | 1-3/4" | 1-3/4" | 1-3/4" | 1-3/4" | 1-3/4" | 1-3/4" | 1-3/4" | 1-3/4" | 1-3/4" | 1-3/4" | 1-3/4" | 1-3/4" | 1-3/4" | 1-3/4" | 1-3/4" | 1-3/4" | 1-3/4" | 1-3/4" | 1-3/4" | 1-3/4" | 1-3/4" | 1-3/4" | 1-3/4" | 1-3/4" | 1-3/4" | 1-3/4" | 1-3/4" | 1-3/4" | 1-3/4" | 1-3/4" | 1-3/4" | 1-3/4" | 1-3/4" | 1-3/4" | 1-3/4" | 1-3/4" | 1-3/4" | 1-3/4" | 1-3/4" | 1-3/4" | 1-3/4" | 1-3/4" | 1-3/4" | 1-3/4" | 1-3/4" | 1-3/4" | 1-3/4" | 1-3/4" | 1-3/4" | 1-3/4" | 1-3/4" | 1-3/4" | 1-3/4" | 1-3/4" | 1-3/4" | 1-3/4" | 1-3/4" | 1-3/4" | 1-3/4" | 1-3/4" | 1-3/4" | 1-3/4" | 1-3/4" | 1-3/4" | 1-3/4" | 1-3/4" | 1-3/4" | 1-3/4" | 1-3/4" | 1-3/4" | 1-3/4" | 1-3/4" | 1-3/4" | 1-3/4" | 1-3/4" | 1-3/4" | 1-3/4" | 1-3/4" | 1-3/4" | 1-3/4" | 1-3/4" | 1-3/4" | 1-3/4" | 1-3/4" | 1-3/4" | 1-3/4" | 1-3/4" | 1-3/4" | 1-3/4" | 1-3/4" | 1-3/4" | 1-3/4" | 1-3/4" | 1-3/4" | 1-3/4" | 1-3/4" | 1-3/4" | 1-3/4" | 1-3/4" | 1-3/4" | 1-3/4" | 1-3/4" | 1-3/4" | 1-3/4" | 1-3/4" | 1-3/4" | 1-3/4" | 1-3/4" | 1-3/4" | 1-3/4" | 1-3/4" | 1-3/4" | 1-3/4" | 1-3/4" | 1-3/4" | 1-3/4" | 1-3/4" | 1-3/4" | 1-3/4" | 1-3/4" | 1-3/4" | 1-3/4" | 1-3/4" | 1-3/4" | 1-3/4" | 1-3/4" | 1-3/4" | 1-3/4" | 1-3/4" | 1-3/4" | 1-3/4" | 1-3/4" | 1-3/4" | 1-3/4" | 1-3/4" | 1-3/4" | 1-3/4" | 1-3/4" | 1-3/4" | 1-3/4" | 1-3/4" | 1-3/4" | 1-3/4" | 1-3/4" | 1-3/4" | 1-3/4" | 1-3/4" | 1-3/4" | 1-3/4" | 1-3/4" | 1-

EDGE SIDE VIEW



THREE DIMENSIONAL COUNTERTOP VIEW

