# ARIEL

## **BASE CABINET DIMENSIONS**

48" W x 21.6" D x 34.5" H



#### **FEATURES**

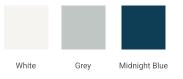
- Solid wood frame & plywood panels
- Dovetail drawers and joints
- Soft closing doors & drawers

# HARDWARE FINISHES\*

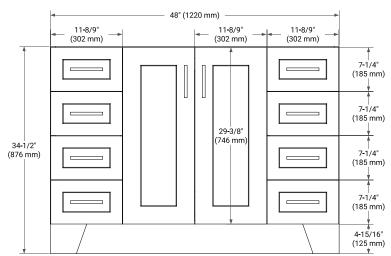


Hardware comes preinstalled with the illustrated option. Other finishes are available on our online store if you prefer a different one.

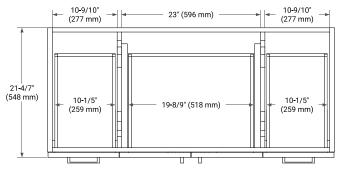
## AVAILABLE COLORS



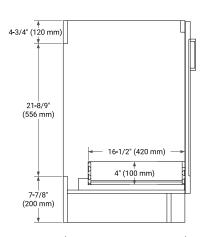
#### FRONT VIEW




#### PLAN VIEW



#### SIDE VIEW





48-1/4" (1225 mm) ◄ 8" (204 mm) ►

 $\bigcirc$ 

17-1/8" (435 mm)

5" (127 mm)

′ → 14 1-3/8" (35 mm)

12" (305 mm)

# **OVERALL DIMENSIONS**

48.25" W x 22" D x 1.5" H

# COUNTERTOP OPTIONS



Carrara White Quartz

#### COUNTERTOP PLAN VIEW

15-1/2" (395 mm)

22"

(559 mm)

## **FEATURES**

- Solid countertop with mitered edges & seams
- Undermount white rectangular sink
- Pre-drilled for 8" widespread faucet

#### INCLUDED

- Countertop
- Matching Backsplash
- Rectangle Sink

# 

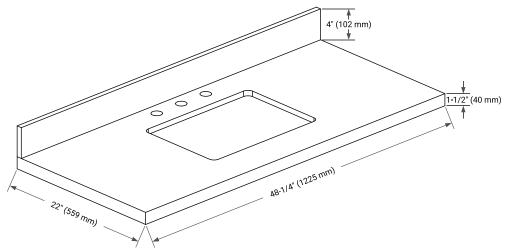
EDGE SIDE VIEW

#### THREE DIMENSIONAL COUNTERTOP VIEW

- 24-1/8" (612.5 mm)

2-1/2" (63.5 mm)

4



# www.arielbath.com