

## **BASE CABINET DIMENSIONS**


48" W x 21.6" D x 34.5" H



## **FEATURES**

- Solid wood frame & plywood panels
- · Dovetail drawers and joints
- · Soft closing doors & drawers

## **HARDWARE FINISHES\***



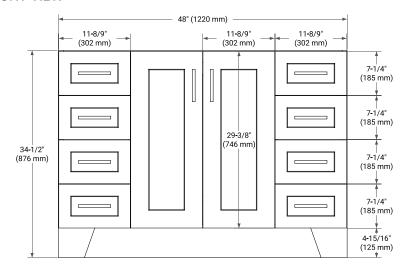
Hardware comes preinstalled with the illustrated option.

Other finishes are available on our online store if you prefer a different one.

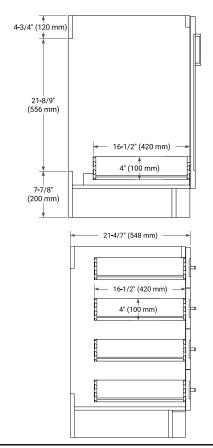
## **AVAILABLE COLORS**



## **FRONT VIEW**



# SIDE VIEW



#### **PLAN VIEW**

