

## BASE CABINET DIMENSIONS

60" W x 21.5" D x 34.5" H



### **FEATURES**

- Solid wood frame & plywood panels
- Dovetail drawers and joints
- Soft closing doors & drawers

## HARDWARE FINISHES\*

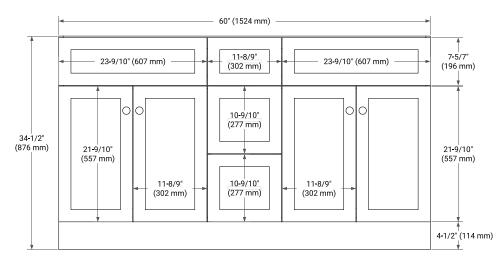


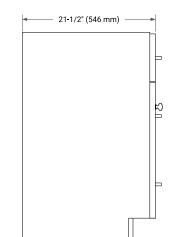
Hardware comes preinstalled with the illustrated option. Other finishes are available on our online store if you prefer a different one.

# AVAILABLE COLORS

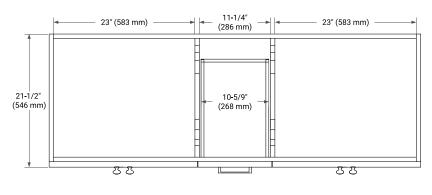


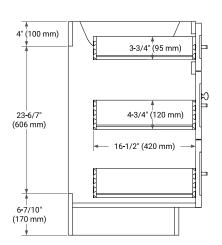
#### FRONT VIEW





# PLAN VIEW





#### www.arielbath.com

#### SIDE VIEW

# **OVERALL DIMENSIONS**

60.25" W x 22" D x 1.5" H

# COUNTERTOP OPTIONS



# • Solid countertop with mitered edges & seams

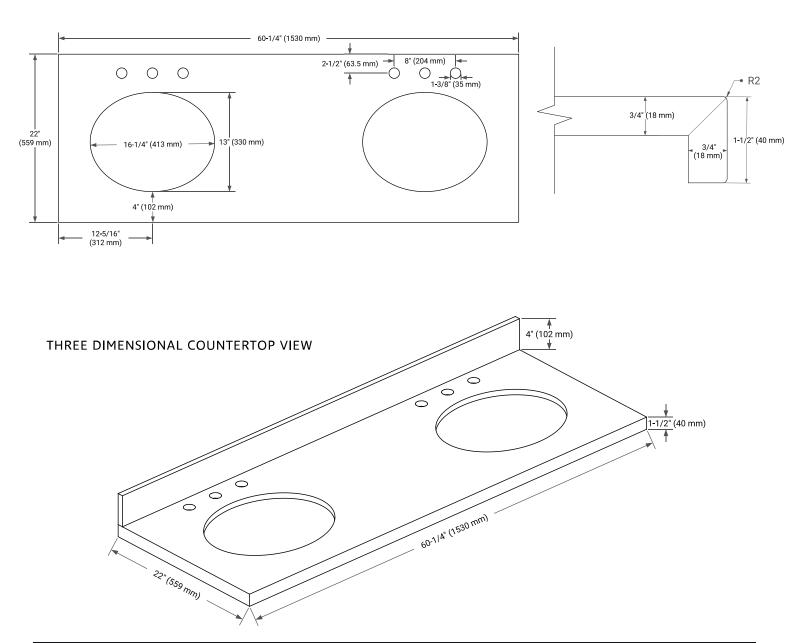
- Undermount white oval sink
- Pre-drilled for 8" widespread faucet

## INCLUDED

**FEATURES** 

- Countertop
- Matching Backsplash
- Oval Sinks

#### EDGE SIDE VIEW



COUNTERTOP PLAN VIEW

Carrara White Quartz