

## F060S



# **BASE CABINET DIMENSIONS**

60" W x 21.5" D x 34.5" H

### **FEATURES**

- Solid wood frame & plywood panels
- Dovetail drawers and joints
- Soft closing doors & drawers

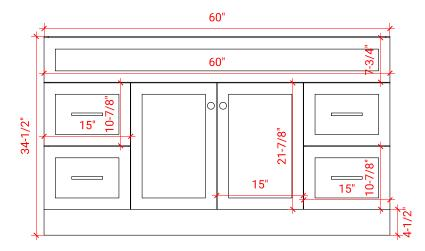
### HARDWARE FINISHES



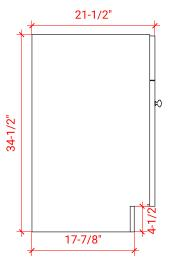
### **AVAILABLE COLORS**



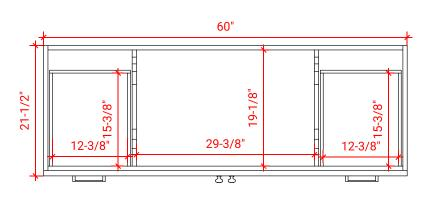
#### **FRONT VIEW**

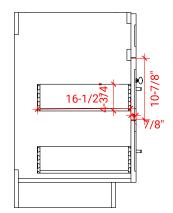


#### SIDE VIEW



#### **PLAN VIEW**







### **OVERALL DIMENSIONS**

60.25" W x 22"·D x 1.5" H

# **COUNTERTOP OPTIONS**



Carrara White Quartz CQ-060S-REC-CT

### **FEATURES**

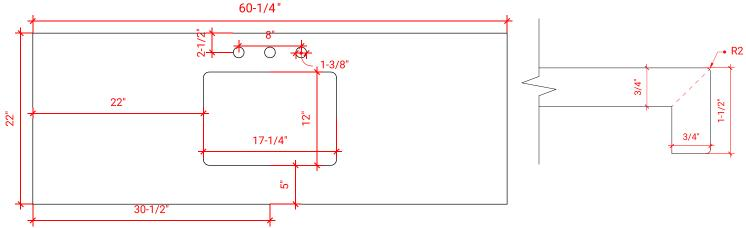
- Solid countertop with mitered edges & seams
- Undermount white rectangular sink
- Pre-drilled for 8" widespread faucet

#### **INCLUDED**

- Countertop
- Matching Backsplash
- Rectangle Sink

#### COUNTERTOP PLAN VIEW

# **EDGE SIDE VIEW**



## THREE DIMENSIONAL COUNTERTOP VIEW

