

## F043S-R



## **BASE CABINET DIMENSIONS**

42" W x 21.5" D x 34.5" H

## **FEATURES**

- Solid wood frame & plywood panels
- Dovetail drawers and joints
- Soft closing doors & drawers

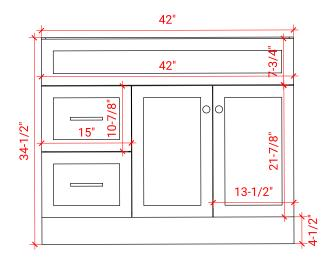
## HARDWARE FINISHES



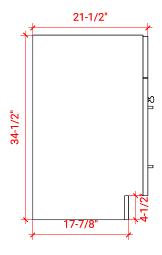
## **AVAILABLE COLORS**



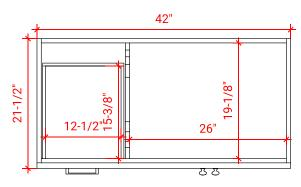
#### FRONT VIEW

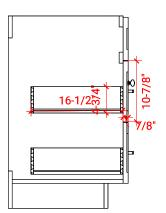


## SIDE VIEW



#### PLAN VIEW







## 43" RIGHT OFFSET RECTANGLE SINK THIN COUNTERTOP



## **OVERALL DIMENSIONS**

43" W x 22" D x 0.75" H

# **COUNTERTOP OPTIONS**



Carrara Marble CW2-043S-R-REC-CT

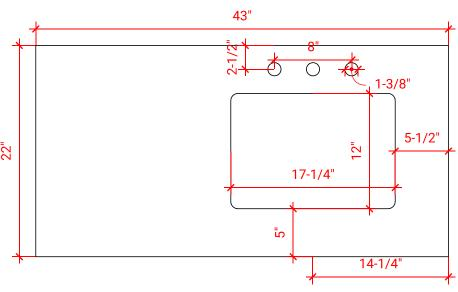
## **FEATURES**

- Solid countertop with mitered edges & seams
- Undermount white oval sink
- Pre-drilled for 8" widespread faucet

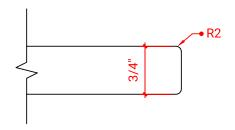
#### **INCLUDED**

- Countertop
- Matching Backsplash
- Sink

## COUNTERTOP PLAN VIEW



#### **EDGE SIDE VIEW**



## THREE DIMENSIONAL COUNTERTOP VIEW

