S054S




BASE CABINET DIMENSIONS

54" W x 21.5" D x 34.5" H

FEATURES

- Solid wood frame & plywood panels
- Dovetail drawers and joints
- Soft closing doors & drawers

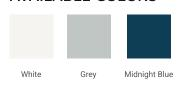
HARDWARE FINISHES



Satin Brass Matte Black

Polished Chrome

AVAILABLE COLORS



54" 21-1/2" "<mark>11-1/2"</mark> "11-1/2 13-1/4 17 34-1/2" 34-1/2" 9-1/2" 17-1/2" 4 PLAN VIEW 00000 54" 2000 **⊳** 3/4" 16-1/4" 🖏 18-3/4" 21-1/2" 4-3/4 21-3/4" 11-3/4

FRONT VIEW

SIDE VIEW

OVERALL DIMENSIONS

54.25" W x 22".D x 1.5" H

COUNTERTOP OPTIONS



Carrara White Quartz CQ-054S-REC-CT

COUNTERTOP PLAN VIEW

FEATURES

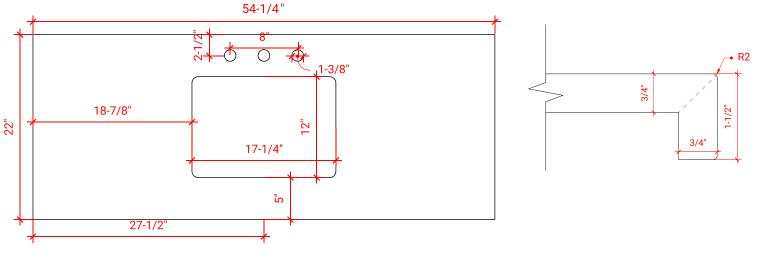
• Solid countertop with mitered edges & seams

EDGE SIDE VIEW

- Undermount white rectangular sink
- Pre-drilled for 8" widespread faucet

INCLUDED

- Countertop
- Matching Backsplash
- Rectangle Sink



THREE DIMENSIONAL COUNTERTOP VIEW

