

# Q042S-L




# **BASE CABINET DIMENSIONS**

42" W x 21.6" D x 34.5" H

# **FEATURES**

- Solid wood frame & plywood panels
- Dovetail drawers and joints
- Soft closing doors & drawers

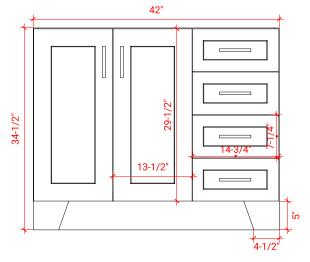
# HARDWARE FINISHES



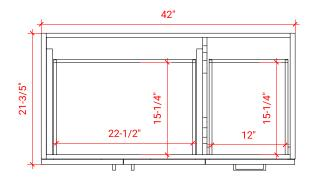
### **AVAILABLE COLORS**



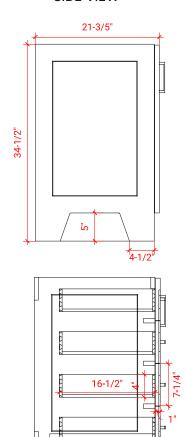
#### **FRONT VIEW**



#### **PLAN VIEW**



#### SIDE VIEW





### **OVERALL DIMENSIONS**

43" W x 22" D x 1.5" H

### **COUNTERTOP OPTIONS**





Carrara Marble CW-043S-L-REC-CT WQ-043S-L-REC-CT

White Quartz

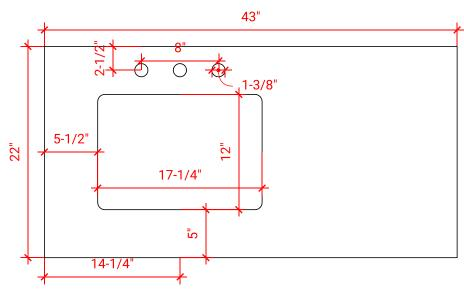
### **FEATURES**

- Solid countertop with mitered edges & seams
- Undermount white rectangular sink
- Pre-drilled for 8" widespread faucet

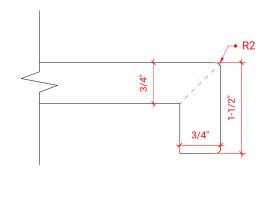
#### **INCLUDED**

- Countertop
- Matching Backsplash
- Rectangle Sink

# **COUNTERTOP PLAN VIEW**



#### **EDGE SIDE VIEW**



### THREE DIMENSIONAL COUNTERTOP VIEW

