

S054S

BASE CABINET DIMENSIONS

54" W x 21.5" D x 34.5" H

FEATURES

- Solid wood frame & plywood panels
- Dovetail drawers and joints
- Soft closing doors & drawers

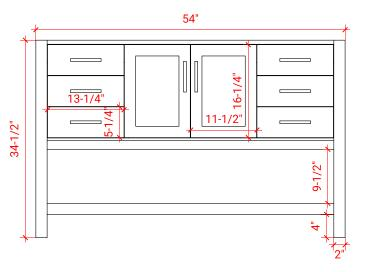
HARDWARE FINISHES



Satin Diass Satin Dia

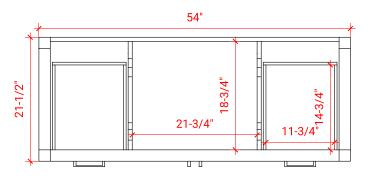


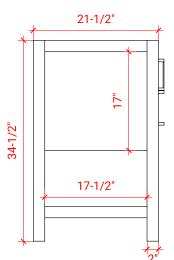
SIDE VIEW

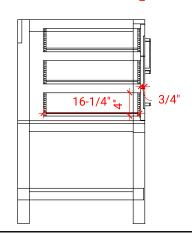




FRONT VIEW











OVERALL DIMENSIONS

55" W x 22" D x 1.5" H

COUNTERTOP OPTIONS





Carrara Marble CW-055S-OVL-CT

COUNTERTOP PLAN VIEW

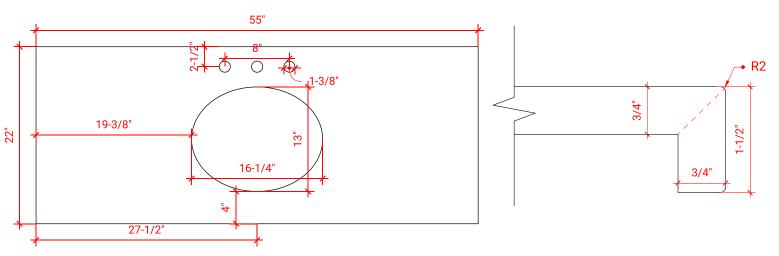
White Quartz WQ-055S-OVL-CT

FEATURES

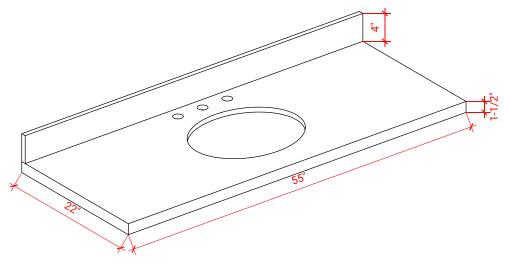
- Solid countertop with mitered edges & seams
- Undermount white oval sink
- Pre-drilled for 8" widespread faucet

INCLUDED

- Countertop
- Matching Backsplash
- Sink



THREE DIMENSIONAL COUNTERTOP VIEW





EDGE SIDE VIEW