

# **Q060S**



# **BASE CABINET DIMENSIONS**

60" W x 21.6" D x 34.5" H

### **FEATURES**

- Solid wood frame & plywood panels
- Dovetail drawers and joints
- Soft closing doors & drawers

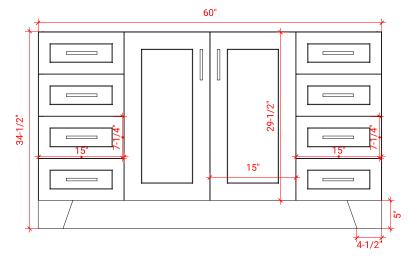
# HARDWARE FINISHES



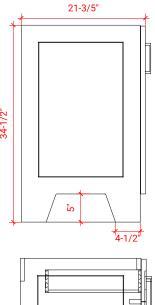
### **AVAILABLE COLORS**



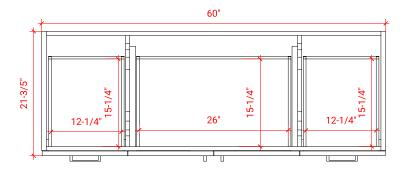
#### FRONT VIEW



#### SIDE VIEW



#### **PLAN VIEW**





### **OVERALL DIMENSIONS**

61" W x 22" D x 1.5" H

# **COUNTERTOP OPTIONS**







White Quartz WQ-061S-OVL-CT

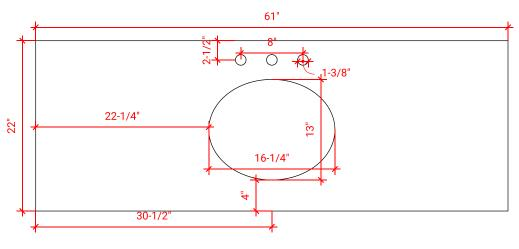
### **FEATURES**

- Solid countertop with mitered edges & seams
- Undermount white oval sink
- Pre-drilled for 8" widespread faucet

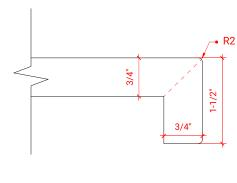
### **INCLUDED**

- Countertop
- Matching Backsplash
- Oval Sink

#### **COUNTERTOP PLAN VIEW**



#### **EDGE SIDE VIEW**



# THREE DIMENSIONAL COUNTERTOP VIEW

