# H072D




## **BASE CABINET DIMENSIONS**

72" W x 21.5" D x 33.5" H

### **FEATURES**

- Solid wood frame with engineered wood panels
- Dovetail drawers and joints
- Soft closing doors & drawers

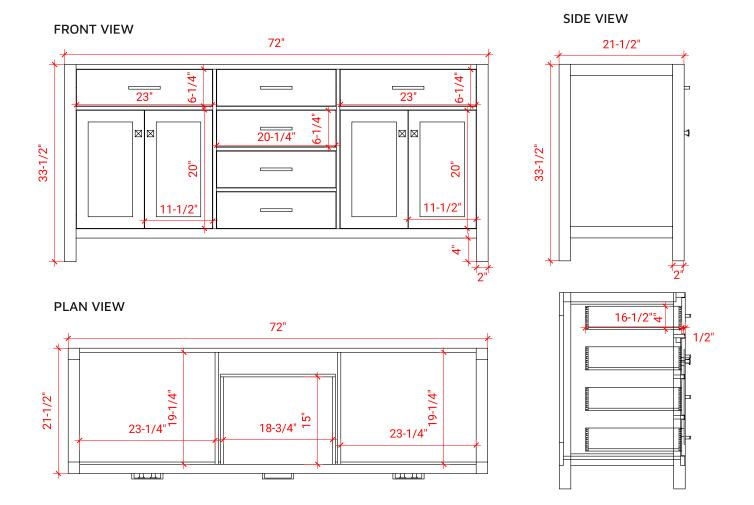
#### HARDWARE FINISHES



Matte Black

# AVAILABLE COLORS





#### **OVERALL DIMENSIONS**

73" W x 22" D x 0.75" H

### COUNTERTOP OPTIONS



Carrara Marble CW2-073D-REC-CT

### FEATURES

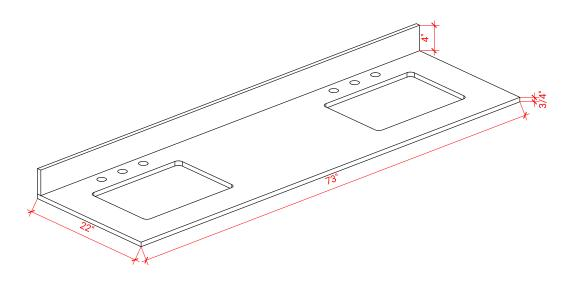
- Solid countertop with mitered edges & seams
- Undermount white rectangular sink
- Pre-drilled for 8" widespread faucet

#### INCLUDED

- Countertop
- Matching Backsplash
- Rectangle Sinks

#### 73" • R2 2-1/2 ŧ \_ 0 0 Ó ,1-3/8" 1-3/8" 3/4" 5-1/2" 22" 12 12 5-1/2" 17-1/4" 17-1/4" ້ດ ້ທ 14-1/4 14-1/4

THREE DIMENSIONAL COUNTERTOP VIEW



## COUNTERTOP PLAN VIEW

#### EDGE SIDE VIEW