

# Q072D




# **BASE CABINET DIMENSIONS**

72" W x 21.6" D x 34.5" H

# **FEATURES**

- Solid wood frame & plywood panels
- Dovetail drawers and joints
- Soft closing doors & drawers

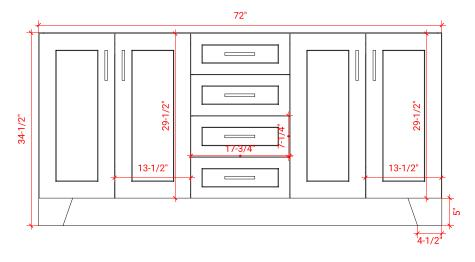
# HARDWARE FINISHES



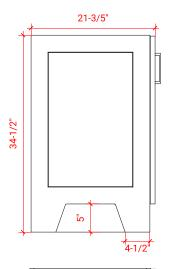
# **AVAILABLE COLORS**



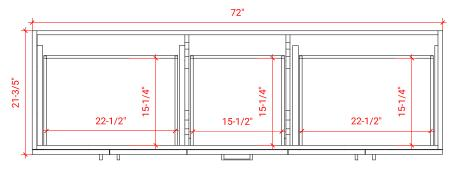
## FRONT VIEW



## **SIDE VIEW**



## **PLAN VIEW**



# 16-1/2" - 4/1/2



# **OVERALL DIMENSIONS**

73" W x 22" D x 0.75" H

# **COUNTERTOP OPTIONS**



Carrara Marble CW2-073D-REC-CT

# **FEATURES**

- Solid countertop with mitered edges & seams
- Undermount white rectangular sink
- Pre-drilled for 8" widespread faucet

## **INCLUDED**

- Countertop
- Matching Backsplash
- Rectangle Sinks

# COUNTERTOP PLAN VIEW 73" R2 1-3/8" 17-1/4" 17-1/4" 17-1/4" 17-1/4" 17-1/4" 17-1/4" 17-1/4" 17-1/4" 17-1/4" 17-1/4" 17-1/4"

### THREE DIMENSIONAL COUNTERTOP VIEW

