

#### A049S



# **BASE CABINET DIMENSIONS**

48" W x 21.5" D x 34.5" H

# **FEATURES**

- Solid wood frame & plywood panels
- Dovetail drawers and joints
- Soft closing doors & drawers

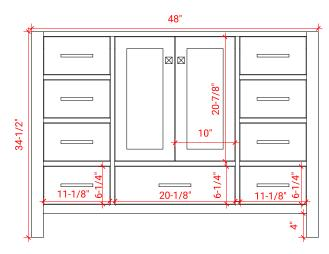
# HARDWARE FINISHES



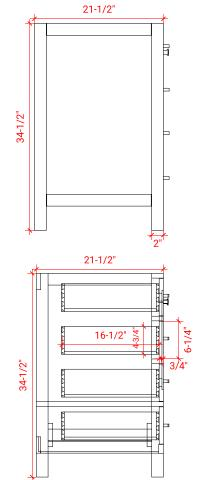
# **AVAILABLE COLORS**



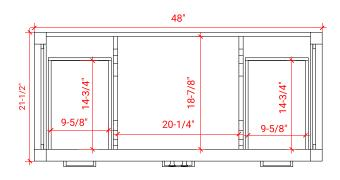
#### **FRONT VIEW**



#### SIDE VIEW



# **PLAN VIEW**





# **OVERALL DIMENSIONS**

48.25" W x 22".D x 2" H

# **COUNTERTOP OPTIONS**



Carrara Marble CW5-049S-REC-CT

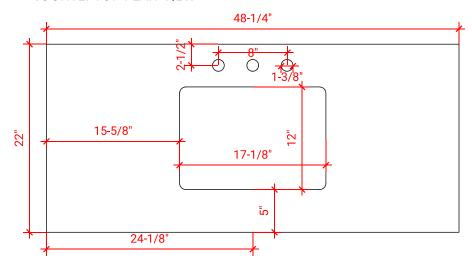
# **FEATURES**

- Solid countertop with mitered edges & seams
- Undermount white rectangular sink
- Pre-drilled for 8" widespread faucet

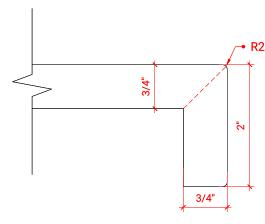
#### **INCLUDED**

- Countertop
- Matching Backsplash
- Rectangle Sink

#### COUNTERTOP PLAN VIEW



#### **EDGE SIDE VIEW**



#### THREE DIMENSIONAL COUNTERTOP VIEW

