



### **BASE CABINET DIMENSIONS**

48" W x 21.5" D x 34.5" H

# **FEATURES**

- · Solid wood frame and Plywood
- Soft-close system
- · Dovetail construction
- Ample storage

# HARDWARE FINISHES

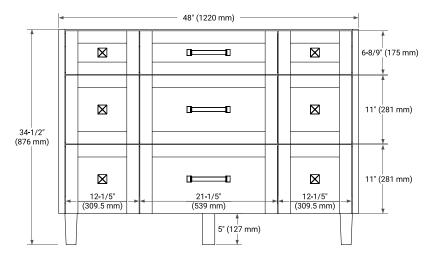


Brushed Nickel Matte Black

### **AVAILABLE COLORS**

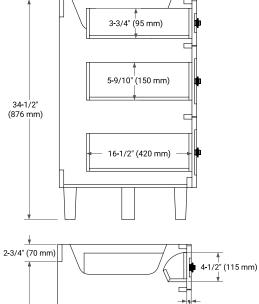


### **FRONT VIEW**

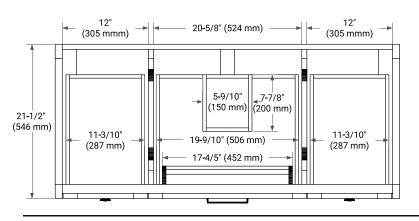


### SIDE VIEW

21-1/2" (546 mm)



# **PLAN VIEW**





### **OVERALL DIMENSIONS**

49" W x 22" D x 1.5" H

### **COUNTERTOP OPTIONS**





Carrara Marble

White Quartz

# **FEATURES**

- Solid countertop with mitered edges & seams
- Undermount white oval sink
- Pre-drilled for 8" widespread faucet

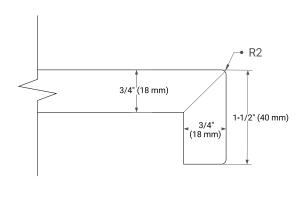
### **INCLUDED**

- Countertop
- Matching Backsplash
- Oval Sink

### **COUNTERTOP PLAN VIEW**

# 49" (1245 mm) 2-1/2" (63.5 mm) 8" (204 mm) 1-3/8" (35 mm) 16-1/4" (413 mm) 4" (102 mm) 24-1/2" (622.5 mm)

### **EDGE SIDE VIEW**



### THREE DIMENSIONAL COUNTERTOP VIEW

