

# AVAILABLE COLORS



29-9/10"

(760 mm)

19-1/10" (485 mm)

e e

### FRONT VIEW

34-1/2"

(876 mm)

BASE CABINET DIMENSIONS

60" W x 21.5" D x 34.5" H

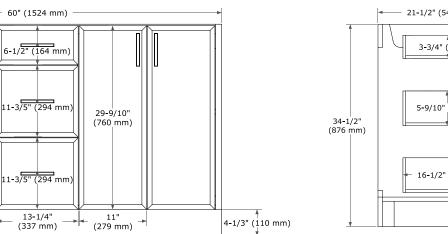
# **FEATURES**

- Solid wood frame and Plywood
- Soft-close system
- Dovetail construction
- Stylish Slim Shaker Door
- Pull-out inside drawer
- Adjustable shelf

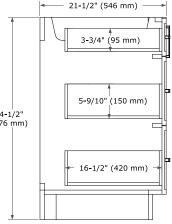
## HARDWARE FINISHES

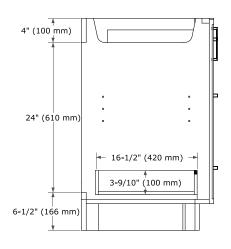


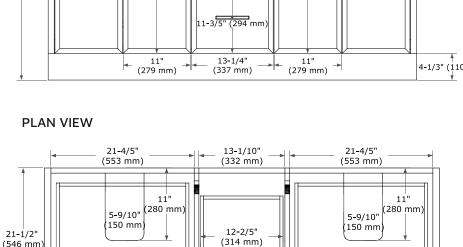
Matte Black



#### SIDE VIEW







19-1/10" (485 mm)

ᇚᆡ Έ

# OVERALL DIMENSIONS

61" W x 22" D x 1.5" H

# COUNTERTOP OPTIONS



Carrara Marble

White Quartz

# FEATURES

- Solid countertop with mitered edges & seams
- Undermount white oval sink
- Pre-drilled for 8" widespread faucet

## INCLUDED

- Countertop
- Matching Backsplash
- Oval Sinks

### COUNTERTOP PLAN VIEW

### EDGE SIDE VIEW

