

# **BASE CABINET DIMENSIONS**


30" W x 21.5" D x 34.5" H



# **FEATURES**

- Solid wood frame & plywood panels
- Dovetail drawers and joints
- · Soft closing doors & drawers

## **HARDWARE FINISHES\***



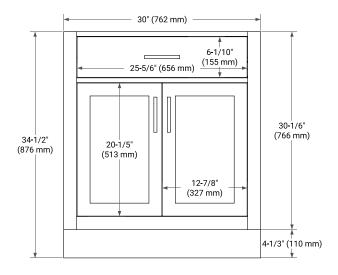
\*Hardware comes preinstalled with the illustrated option.

Other finishes are available on our online store if you prefer a different one.

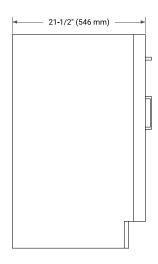
## **AVAILABLE COLORS**



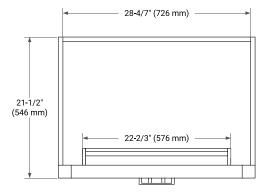
#### **FRONT VIEW**

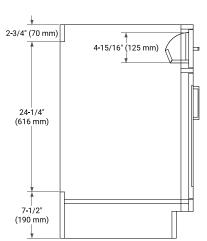


#### SIDE VIEW



### **PLAN VIEW**







# **OVERALL DIMENSIONS**

30.5" W x 22" D x 1.5" H

## **COUNTERTOP OPTIONS**





Carrara Marble

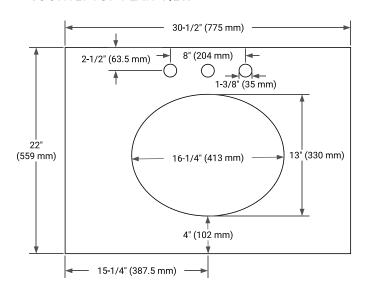
White Quartz

• Countertop

**FEATURES** 

- Matching Backsplash
- Oval Sink

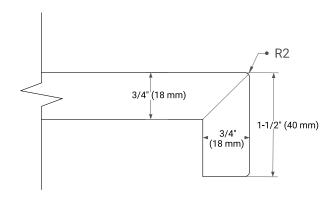
### COUNTERTOP PLAN VIEW



## **EDGE SIDE VIEW**

• Undermount white oval sink

• Pre-drilled for 8" widespread faucet



• Solid countertop with mitered edges & seams

# THREE DIMENSIONAL COUNTERTOP VIEW

