# ARIEL

#### BASE CABINET DIMENSIONS

48" W x 21.5" D x 34.5" H



#### **FEATURES**

- Solid wood frame & plywood panels
- Dovetail drawers and joints
- Soft closing doors & drawers

#### HARDWARE FINISHES\*

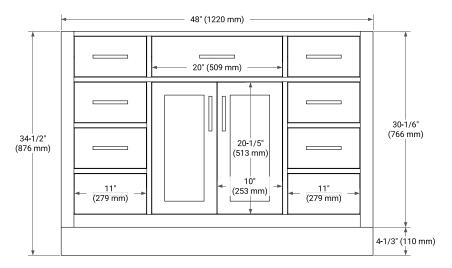


\*Hardware comes preinstalled with the illustrated option. Other finishes are available on our online store if you prefer a different one.

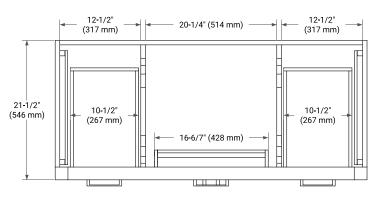
#### AVAILABLE COLORS

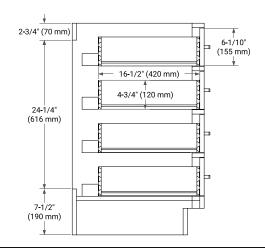


#### FRONT VIEW



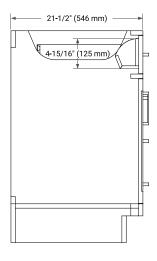






#### www.arielbath.com

#### SIDE VIEW





#### **OVERALL DIMENSIONS**

48.25" W x 22" D x 1.5" H

#### COUNTERTOP OPTIONS



Carrara White Quartz

#### COUNTERTOP PLAN VIEW

22'

(559 mm)

48-1/4" (1225 mm) 8" (204 mm)

Ο

16-1/4" (413 mm)

4" (102 mm)

) 1-3/8" (35 mm)

#### **FEATURES**

- Solid countertop with mitered edges & seams
- Undermount white oval sink
- Pre-drilled for 8" widespread faucet

#### INCLUDED

- Countertop
- Matching Backsplash
- Oval Sink

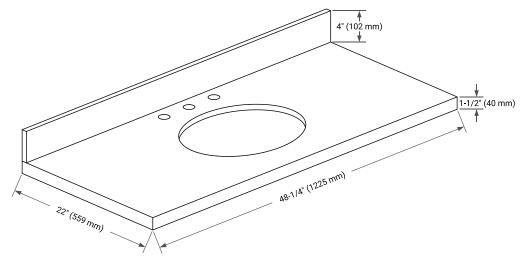
## • R2 3/4" (18 mm) 1-1/2" (40 mm) 3/4" (18 mm)

#### THREE DIMENSIONAL COUNTERTOP VIEW

- 24-1/8" (612.5 mm)

2-1/2" (63.5 mm)

4



13" (330 mm)

### EDGE SIDE VIEW