

BASE CABINET DIMENSIONS

36" W x 21.5" D x 34.5" H



FEATURES

- Solid wood frame & plywood panels
- Dovetail drawers and joints
- · Soft closing doors & drawers

HARDWARE FINISHES*



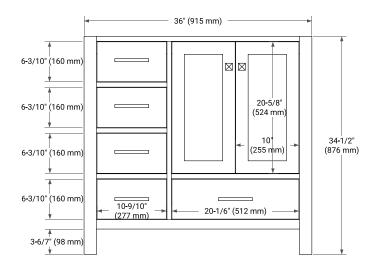
Hardware comes preinstalled with the illustrated option.

Other finishes are available on our online store if you prefer a different one.

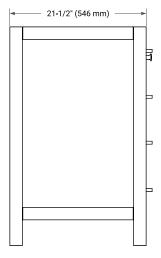
AVAILABLE COLORS



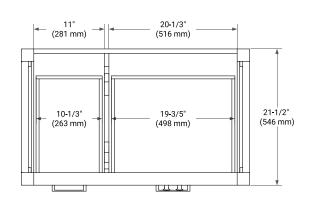
FRONT VIEW

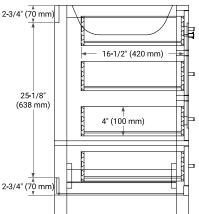


SIDE VIEW



PLAN VIEW







OVERALL DIMENSIONS

36.25" W x 22" D x 2" H

COUNTERTOP OPTIONS



Carrara Marble

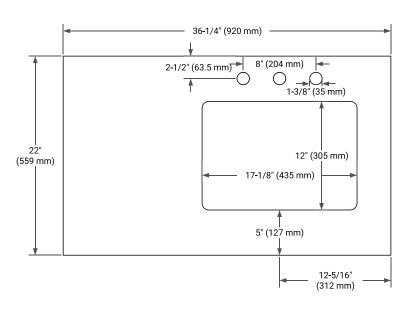
FEATURES

- Solid countertop with mitered edges & seams
- Undermount white rectangular sink
- Pre-drilled for 8" widespread faucet

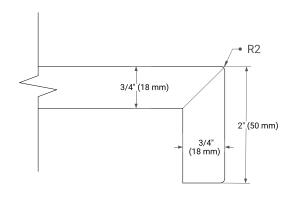
INCLUDED

- Countertop
- Matching Backsplash
- Rectangle Sink

COUNTERTOP PLAN VIEW



EDGE SIDE VIEW



THREE DIMENSIONAL COUNTERTOP VIEW

