

### **BASE CABINET DIMENSIONS**

42" W x 21.5" D x 34.5" H



### **FEATURES**

- Solid wood frame & plywood panels
- Dovetail drawers and joints
- · Soft closing doors & drawers

### **HARDWARE FINISHES\***



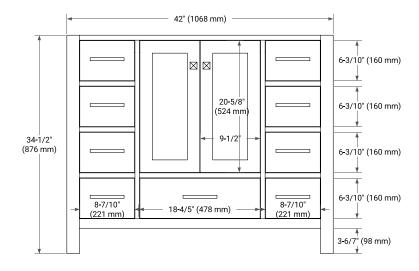
Hardware comes preinstalled with the illustrated option. Other finishes are available on our online store if you prefer a different one.

#### **AVAILABLE COLORS**

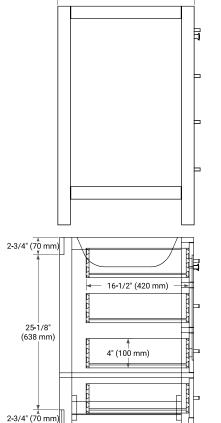


— 21**-**1/2" (546 mm) -

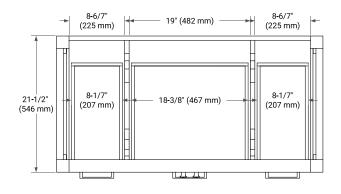
#### **FRONT VIEW**



#### SIDE VIEW



### **PLAN VIEW**





### **OVERALL DIMENSIONS**

43" W x 22" D x 1.5" H

### **COUNTERTOP OPTIONS**





Carrara Marble

White Quartz

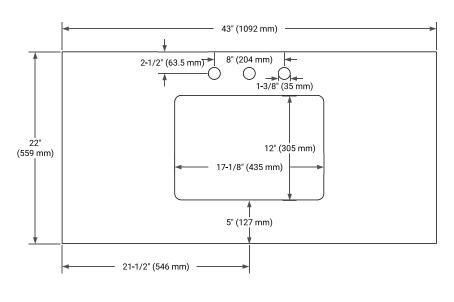
# **FEATURES**

- Solid countertop with mitered edges & seams
- Undermount white rectangular sink
- Pre-drilled for 8" widespread faucet

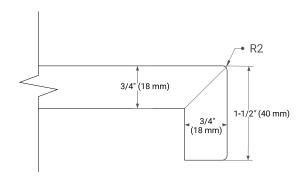
### **INCLUDED**

- Countertop
- Matching Backsplash
- Rectangle Sink

# COUNTERTOP PLAN VIEW



### **EDGE SIDE VIEW**



# THREE DIMENSIONAL COUNTERTOP VIEW

