

BASE CABINET DIMENSIONS

48" W x 21.5" D x 34.5" H



FEATURES

- Solid wood frame & plywood panels
- Dovetail drawers and joints
- · Soft closing doors & drawers

HARDWARE FINISHES*



Hardware comes preinstalled with the illustrated option.

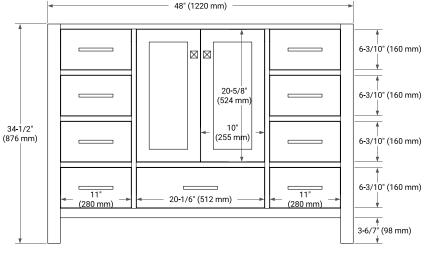
Other finishes are available on our online store if you prefer a different one.

AVAILABLE COLORS

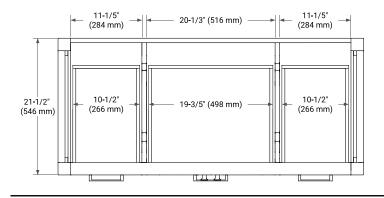


21-1/2" (546 mm)

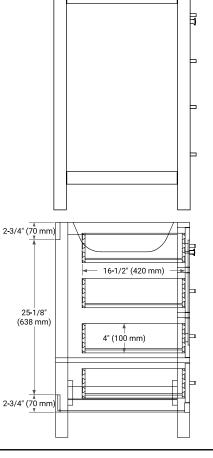
FRONT VIEW



PLAN VIEW



SIDE VIEW





OVERALL DIMENSIONS

48.25" W x 22" D x 1.5" H

COUNTERTOP OPTIONS



Carrara White Quartz

FEATURES

- Solid countertop with mitered edges & seams
- Undermount white oval sink
- Pre-drilled for 8" widespread faucet

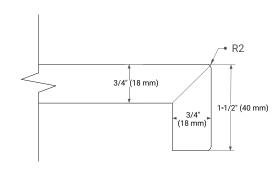
INCLUDED

- Countertop
- Matching Backsplash
- Oval Sink

COUNTERTOP PLAN VIEW

48-1/4" (1225 mm) 2-1/2" (63.5 mm) 8" (204 mm) 1-3/8" (35 mm) 16-1/4" (413 mm) 13" (330 mm) 24-1/8" (612.5 mm)

EDGE SIDE VIEW



THREE DIMENSIONAL COUNTERTOP VIEW

