ARIEL

BASE CABINET DIMENSIONS


60" W x 21.5" D x 34.5" H



FEATURES

- Solid wood frame & plywood panels
- Dovetail drawers and joints
- Soft closing doors & drawers

HARDWARE FINISHES*

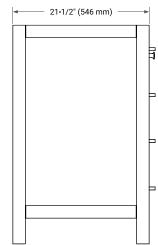


Hardware comes preinstalled with the illustrated option. Other finishes are available on our online store if you prefer a different one.

AVAILABLE COLORS



SIDE VIEW 60" (1524 mm) 6-3/10" (160 mm) \boxtimes \boxtimes 20-5/8 20-5/8 6-3/10" (160 mm) (524 mm) (524 mm) 10' 34-1/2" (876 mm) 10' (255 mm) (255 mm) 6-3/10" (160 mm) 20-1/6" (512 mm) 13-6/7" (352 mm) 20-1/6" (512 mm) 3-6/7 (98 mm)



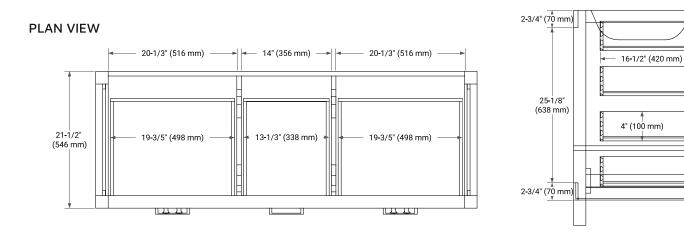
H

8

t

E

±1



FRONT VIEW

www.arielbath.com

OVERALL DIMENSIONS

61" W x 22" D x 1.5" H

COUNTERTOP OPTIONS



Carrara Marble

White Quartz

FEATURES

- Solid countertop with mitered edges & seams
- Undermount white oval sink
- Pre-drilled for 8" widespread faucet

INCLUDED

- Countertop
- Matching Backsplash
- Oval Sinks

COUNTERTOP PLAN VIEW

EDGE SIDE VIEW

