

BASE CABINET DIMENSIONS


48" W x 21.5" D x 34.5" H



FEATURES

- Solid wood frame and Plywood
- Soft-close system
- Dovetail construction
- Ample storage

HARDWARE FINISHES*



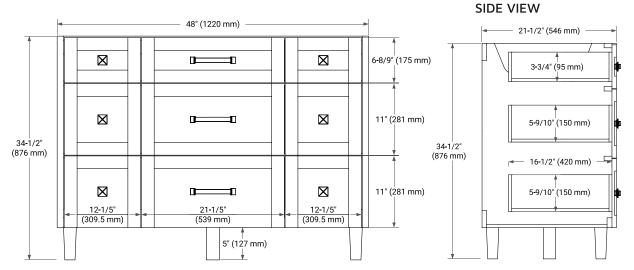
Hardware comes preinstalled with the illustrated option.

Other finishes are available on our online store if you prefer a different one.

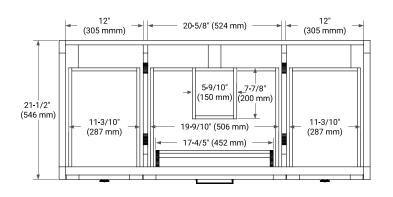
AVAILABLE COLORS

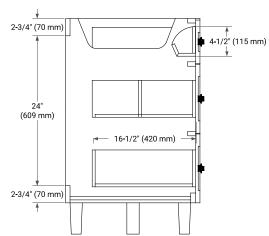


FRONT VIEW



PLAN VIEW







OVERALL DIMENSIONS

48.25" W x 22" D x 1.5" H

COUNTERTOP OPTIONS



Carrara White Quartz

FEATURES

- Solid countertop with mitered edges & seams
- Undermount white oval sink
- Pre-drilled for 8" widespread faucet

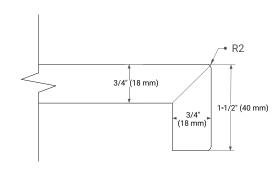
INCLUDED

- Countertop
- Matching Backsplash
- Oval Sink

COUNTERTOP PLAN VIEW

48-1/4" (1225 mm) 2-1/2" (63.5 mm) 8" (204 mm) 1-3/8" (35 mm) 16-1/4" (413 mm) 13" (330 mm) 24-1/8" (612.5 mm)

EDGE SIDE VIEW



THREE DIMENSIONAL COUNTERTOP VIEW

