

# A037S-L



## BASE CABINET DIMENSIONS

36" W x 21.5" D x 34.5" H

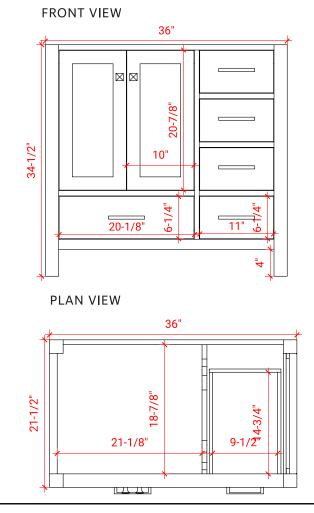
## FEATURES

- Solid wood frame & plywood panels
- Dovetail drawers and joints
- Soft closing doors & drawers

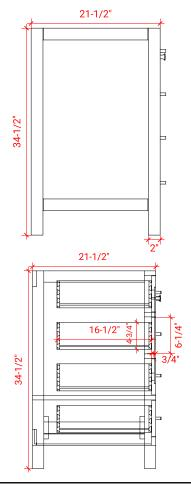
# HARDWARE FINISHES







SIDE VIEW



WWW.ARIELBATH.COM



## OVERALL DIMENSIONS

37" W x 22" D x 0.7.5" H

# COUNTERTOP OPTIONS



Carrara Marble CW2-037S-L-OVL-CT

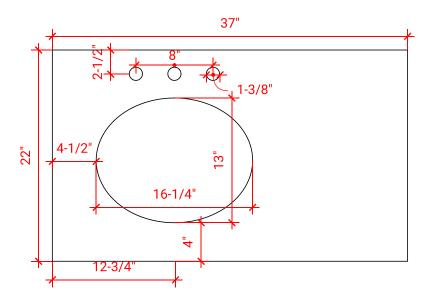
#### COUNTERTOP PLAN VIEW

## FEATURES

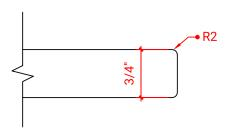
- Solid countertop with mitered edges & seams
- Undermount white oval sink
- Pre-drilled for 8" widespread faucet

### INCLUDED

- Countertop
- Matching Backsplash
- Sink



#### EDGE SIDE VIEW



## THREE DIMENSIONAL COUNTERTOP VIEW

