

# A043S



# BASE CABINET DIMENSIONS

42" W x 21.5" D x 34.5" H

### FEATURES

- Solid wood frame & plywood panels
- Dovetail drawers and joints
- Soft closing doors & drawers

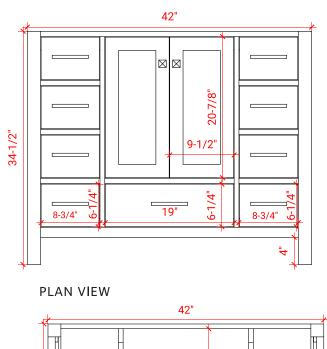
# HARDWARE FINISHES





SIDE VIEW

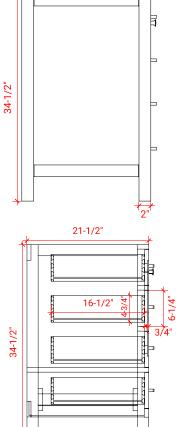
21-1/2"

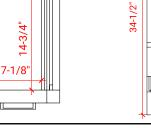


18-7/8"

19-1/8"

ЦЦЦ





WWW.ARIELBATH.COM

# FRONT VIEW

21-1/2"

14-3/4"

-1/8

П



# OVERALL DIMENSIONS

43" W x 22" D x 0.75" H

# COUNTERTOP OPTIONS



Carrara Marble CW2-043S-OVL-CT

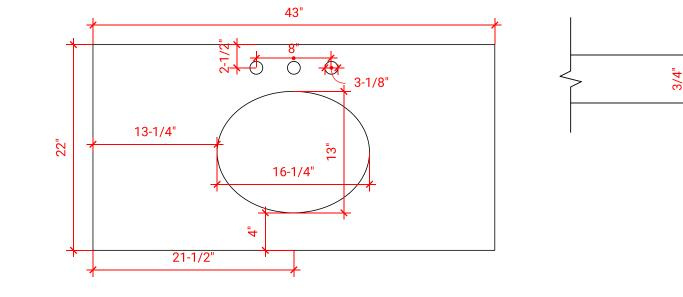
#### COUNTERTOP PLAN VIEW

## FEATURES

- Solid countertop with mitered edges & seams
- Undermount white oval sink
- Pre-drilled for 8" widespread faucet

#### INCLUDED

- Countertop
- Matching Backsplash
- Sink



#### EDGE SIDE VIEW

• R2

#### THREE DIMENSIONAL COUNTERTOP VIEW

