

# A043S-L



## BASE CABINET DIMENSIONS

42" W x 21.5" D x 34.5" H

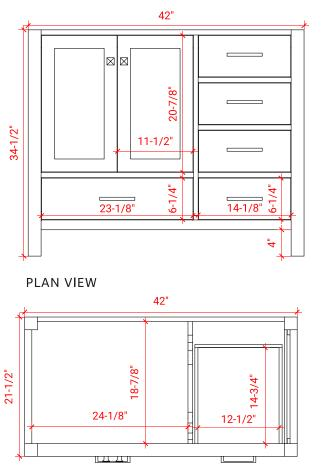
#### FEATURES

- Solid wood frame & plywood panels
- Dovetail drawers and joints
- Soft closing doors & drawers

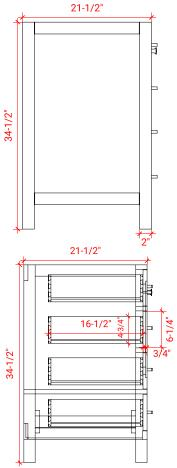
# HARDWARE FINISHES







SIDE VIEW



#### FRONT VIEW





## OVERALL DIMENSIONS

43" W x 22" D x 0.75" H

# COUNTERTOP OPTIONS

COUNTERTOP PLAN VIEW



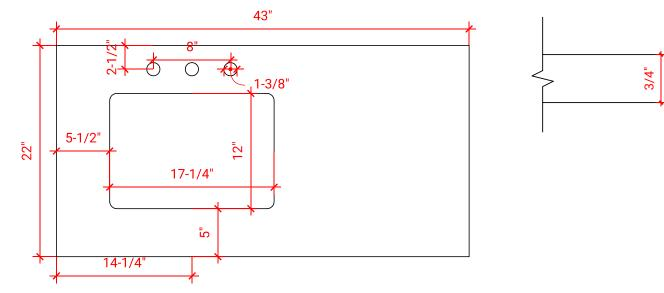
Carrara Marble CW2-043S-L-REC-CT

## FEATURES

- Solid countertop with mitered edges & seams
- Undermount white rectangular sink
- Pre-drilled for 8" widespread faucet

#### INCLUDED

- Countertop
- Matching Backsplash
- Sink



#### EDGE SIDE VIEW

• R2

#### THREE DIMENSIONAL COUNTERTOP VIEW

