

A049S



FRONT VIEW

BASE CABINET DIMENSIONS

48" W x 21.5" D x 34.5" H

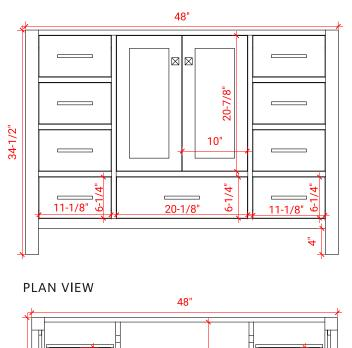
FEATURES

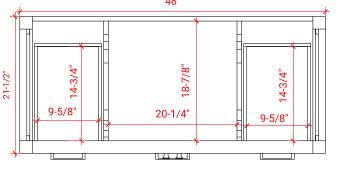
- Solid wood frame & plywood panels
- Dovetail drawers and joints
- Soft closing doors & drawers

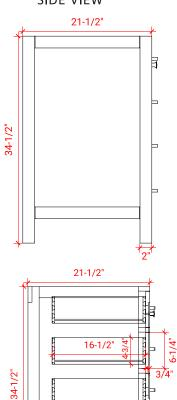
HARDWARE FINISHES













SIDE VIEW



OVERALL DIMENSIONS

49" W x 22" D x 0.75" H

COUNTERTOP OPTIONS



Carrara Marble CW2-049S-OVL-CT

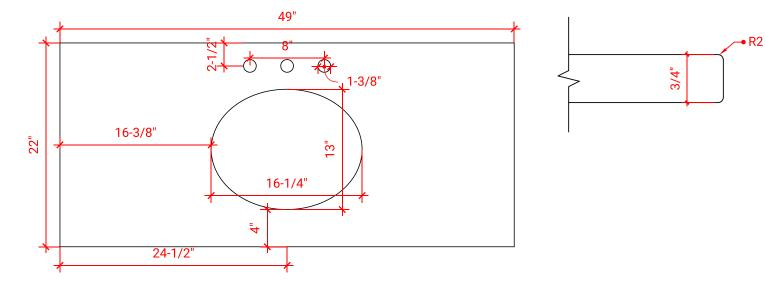
COUNTERTOP PLAN VIEW

FEATURES

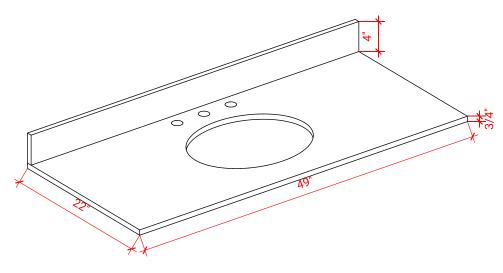
- Solid countertop with mitered edges & seams
- Undermount white oval sink
- Pre-drilled for 8" widespread faucet

INCLUDED

- Countertop
- Matching Backsplash
- Sink



THREE DIMENSIONAL COUNTERTOP VIEW





EDGE SIDE VIEW