

### A061S



#### **BASE CABINET DIMENSIONS**

60" W x 21.5" D x 34.5" H

### **FEATURES**

- Solid wood frame & plywood panels
- Dovetail drawers and joints
- Soft closing doors & drawers

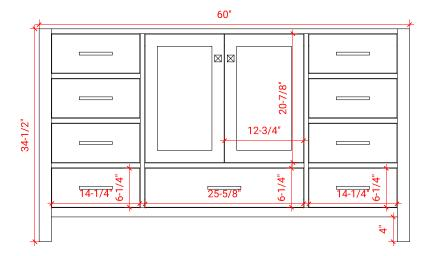
# **HARDWARE FINISHES**



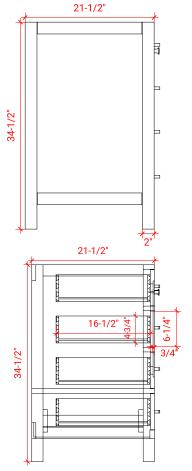
### **AVAILABLE COLORS**



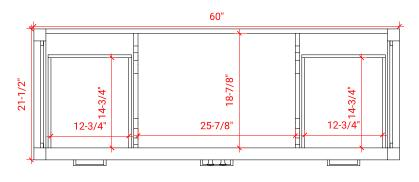
#### FRONT VIEW



#### SIDE VIEW



#### PLAN VIEW







### **OVERALL DIMENSIONS**

61" W x 22" D x 0.75" H

## **COUNTERTOP OPTIONS**



Carrara Marble CW2-061S-OVL-CT

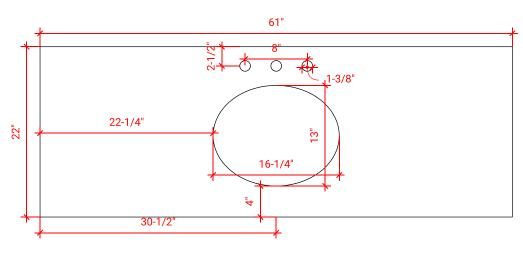
### **FEATURES**

- Solid countertop with mitered edges & seams
- Undermount white oval sink
- Pre-drilled for 8" widespread faucet

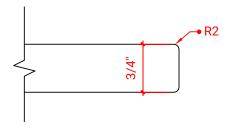
#### **INCLUDED**

- Countertop
- Matching Backsplash
- Sink

#### COUNTERTOP PLAN VIEW



#### **EDGE SIDE VIEW**



### THREE DIMENSIONAL COUNTERTOP VIEW

